ÄKTA avant

CHROMATOGRAPHY SYSTEMS

ÄKTA[™] avant is a preparative chromatography system intended for method and process development (Fig 1). Available in two versions, ÄKTA avant systems have different flow rate/pressure specifications but share the same hardware setup. With flow rates up to 25 mL/min, ÄKTA avant 25 system is designed for chromatography resins screening and method optimization. ÄKTA avant 150 system, with flow rates up to 150 mL/min, is designed for scaling up to larger columns.

UNICORN[™] software is used to control automated processes on ÄKTA avant to increase productivity and efficiency. ÄKTA avant offers a complete solution for fast, high-quality protein separations while maintaining reliability and increasing process knowledge.

ÄKTA avant offers the following benefits:

- ÄKTA avant together with UNICORN software provides a platform for efficient process development
- Design of Experiments (DoE), an experimental design tool, provides time and cost savings by capturing more precise information in fewer experiments
- Integrated fraction collector with cooling functionality
 protects purified samples
- Automatic on-line buffer preparation using **BufferPro** reduces the time required for buffer blending and manual titration, increasing your productivity
- UNICORN software provides intuitive and flexible method creation, system control, and evaluation to simplify your purification task



Fig 1. ÄKTA avant is a preparative chromatography system designed for process development, method optimization, and scale-up.

System components

The system consists of the ÄKTA avant instrument and UNICORN software. The instrument offers easy access to working areas using a swivel foot (Fig 2A). ÄKTA avant has a modular design, with all valves, monitors, and columns mounted on the wet side of the instrument. The wet side of the instrument allows easy interaction with the system, and has a door and pump cover for safer handling during runs (Fig 2A and 2B). A buffer tray on top of the instrument provides a large storage area for vessels and bottles. On the front side of the instrument, ÄKTA avant has a built-in, cooled fraction collector that provides secure sample storage.

An interactive display on the front panel informs you of the current instrument and method state, and the run can quickly be paused or continued from the display. To ensure reliability, the system performs self-diagnostic tests of appropriate settings at start-up.





- Interactive touch display
- Large buffer storage area
- Door and pump cover protects flow path
- 4 Wet side with modules
- Sample placement
- Swivel foot for easy access to all
- sides
- 7 Storage box
 8 Integrated fraction
 - Integrated fraction collector

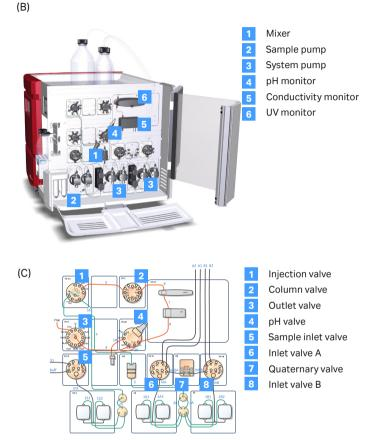


Fig 2. (A) Features of ÄKTA avant; (B) an illustration of the wet side; (C) a diagram showing the wet side.

The flow path is designed to minimize band-broadening effects, and wetted materials used in the flow path are biocompatible and resistant to commonly used solvents. ÄKTA avant system components are described in the following sections in more detail.

Pumps

ÄKTA avant system and sample pumps are based on well-known technology and robust construction. The pumps deliver reproducible flow rates at both low and high back pressures, allowing short separation times and the use of modern scale-up chromatography resins. Figure 2B shows a view of the wet side of ÄKTA avant and the location of the pumps. There are two pressure sensors connected to the pumps for monitoring the pressure.

- System pump: Provides continuous and accurate flow rates, to give reproducible isocratic or gradient elutions. This pump consists of two pairs of pump heads, which deliver synchronized, low-pulsation flow to the mixer. For ÄKTA avant 25, the maximum operating pressure is 20 MPa (200 bar, 2900 psi) and the maximum working flow rate is 25 mL/min. For ÄKTA avant 150, the maximum operating pressure is 5 MPa (50 bar, 725 psi) and the maximum working flow rate is 150 mL/min. For column packing, ÄKTA avant 25 and 150 can be used at flow rates up to 50 mL/min and 300 mL/min, respectively.
- Sample pump: Dedicated pump for performing automatic sample application. The sample pump, consisting of two pump heads, is based on the same pump principle as the system pump. Due to its design, pump purging and air removal can easily be performed automatically. The air sensor protects columns by ensuring no air is introduced into the column. The pump can apply samples directly to a column or indirectly via a capillary loop or a Superloop™ injection device.

Valves

A series of motorized, multiport valves control the movement of liquid through the system (Fig 2C). The different types of valves are described below.

- **Injection valve:** Enables automatic sample application onto the column, without replumbing capillaries between different injection modes. It allows for a variety of sample application techniques including filling a capillary loop manually via a syringe or with the sample pump, filling a Superloop device manually with a syringe or sample pump, or using the sample pump for direct load onto a column.
- **Sample inlet valve:** Allows automatic change between different samples. This valve has an integrated air sensor, ensuring complete sample application. The valve has seven sample inlet positions plus a dedicated buffer inlet for filling the sample pump with solution before the sample is introduced, and for washing out the valve and pump between runs.

- **Column valve:** Connected to the injection valve and used to select the column to be used. Up to five columns can be connected to the column valve for automatic column scouting. The column valve has an integrated column bypass function, minimizing the risk of overpressure on the columns, for example, during system and pump wash procedures. To increase the yield and performance when using absorption techniques, the column valve also has a built-in reverse flow functionality. Reversed flow can be used during column cleaning or when eluting a sample to give sharper bands and a more concentrated target molecule eluent. The column valve also has two integrated pressure sensors that measure pre- and post-column pressure for the calculation of delta pressure (see *Sensors and monitors*).
- **Two inlet valves (A and B)**: Enable automatic change between different buffers and wash solutions. The inlet valves have integrated air sensors (see *Sensors and monitors*).
- Quaternary valve: Used for *BufferPro* and for creating quaternary gradients. The valve has four buffer inlets that enable automatic buffer preparation with *BufferPro*, using four stock solutions.
- **pH valve:** Includes an integrated pH electrode that enables in-line pH monitoring during the run. A flow restrictor is connected to the pH valve and can be automatically included in the flow path to generate a back pressure that prevents the formation of air bubbles in the UV flow cell. The pH valve is used to direct the flow to the pH electrode and flow restrictor, or alternatively, to bypass one or both. It is recommended to bypass the flow restrictor when using low pressure columns at high flow rates.
- **Outlet valve:** Mainly used to direct the flow to the fraction collector, waste, or other outlet ports. The valve has dedicated ports for the fraction collector and waste, as well as 10 other outlets for collecting large fractions.

Mixer

•

The mixer ensures homogeneous buffer composition during gradient runs (Fig 2B). The mixer chamber size depends on the flow rate and buffers used, with a larger mixer volume required for higher flow rates or difficult-to-mix buffers. Table 1 shows the mixer chamber sizes available for each instrument. The in-line filter on the mixer is easy to change, and has a pore size of 10 μ m. The mixer is also easily changed by snapping it in or out of the mixer holder.

Table 1. Mixer chamber sizes available

System	Mixer chamber sizes	
ÄKTA avant 25	0.6, 1.4, and 5 mL	
ÄKTA avant 150	1.4, 5, and 15 mL	

Sensors and monitors

Air and pressure sensors increase operational security and protect the system. The UV, conductivity, and pH monitors allow real-time data from the chromatographic run to be accurately measured.

- Air sensors: Enable exclusion of air from the system. Integrated air sensors are placed in the sample inlet valve and inlet valves A and B. When air is detected, the system is paused so that the air can be removed before further introduction into the flow path. During sample application, the air sensor detects when the sample has been completely injected so the method can continue to the next step without air being introduced into the flow path or column.
- Pressure sensors: Integrated into the column valve to protect the column and resin from overpressure. One pressure sensor measures the pressure before the column to protect the column hardware. Another sensor measures the pressure after the column and calculates the pressure difference (delta pressure [Δp]) over the packed resin bed (Fig 3). If one of the pressures exceeds the preset limit, the run is paused. Alternatively, the user can activate pressure flow regulated mode, which automatically decreases the flow rate when the pressure exceeds the preset limit. Pressure sensors are also connected to the system and sample pumps to protect the connected columns and instrument hardware.




Fig 3. For increased operational safety, the column selection valve enables continuous measurement of precolumn (Pre-CP) and post-column pressure (Post-CP) during runs. The pressure difference over the packed resin bed (Δ p) is calculated from the two signals.

- **UV monitor U9-M:** Provides real-time measurements of absorbance over the UV and visible range of 190 to 700 nm. To visualize protein separation at different wavelengths, the UV monitor has a flip-mode that allows monitoring of up to three wavelengths simultaneously. For optimum performance when purifying samples with different protein concentrations, there are three flow cell path lengths (0.5, 2 [default], and 10 mm). The optimal flow cell design, together with advanced fiber optics, provides a high signal-to-noise ratio without causing any local heating of the UV flow cell (especially critical when working with heat sensitive samples). The UV monitor contains a high intensity xenon lamp with an operating time of at least 5000 h and that requires minimal start-up time. Every time the instrument is switched on, the UV monitor is automatically calibrated.
- **Conductivity monitor:** Measures conductivity of buffer and samples for on-line monitoring of the true gradient. The conductivity monitor also has an integrated temperature sensor for monitoring temperature. Temperature changes can lead to variation in conductivity, but the integrated temperature sensor corrects for and minimizes this type of variation.
- **pH monitor:** Continuously measures pH of buffer and samples. The pH electrode is integrated into the pH valve, and the built-in calibration port allows for convenient calibration-in-place without having to remove the pH electrode.

Fraction collector

.

The built-in fraction collector provides sample security, flexibility, and high throughput. The fraction collector has a cooling functionality to prevent sample overheating and protect purified samples. A variety of cassettes are available for tubes (3, 5, 8, 15, and 50 mL) as well as deep well plates (24-, 48-, and 96-well). Six cassettes can be loaded into the fraction collector in any combination that fits the user's needs (Fig 4). As an alternative to using six cassettes, loading capacity can be maximized by using a large tube rack for 50 mL tubes or a bottle rack for 250 mL bottles.

Upon loading, the type of cassette is automatically detected and the tube/bottle configuration is validated. Cassettes designed for tubes are equipped with a QuickRelease function that locks tubes into place when discarding liquid waste. Later, using QuickRelease, the tubes can be easily unlocked and discarded at the same time. The cassettes can also be used for convenient storage of fractions or holders for sample tubes.

ÄKTA avant has two beneficial features that minimize cross-contamination and spillage during fraction collection. DropSync can be used for flow rates up to 2 mL/min (ÄKTA avant 25 only) and minimizes spillage by timing fraction changes to occur between drops. At higher flow rates, the accumulator function temporarily holds the liquid flow during the time it takes to move to the next tube or well.

Fraction collection can be based on time, volume, or automatic peak recognition. Automatic peak recognition minimizes cross-contamination and unwanted eluent can be diverted to the waste. Large fractions up to several liters can be collected using the outlet valve. By expanding the system with two extra outlet valves, 32 outlets can be used for fraction collection (see *Optional components*).



Fig 4. The built-in, cooled fraction collector holds up to six different cassettes. Cassettes are scanned, and the configuration is automatically validated.

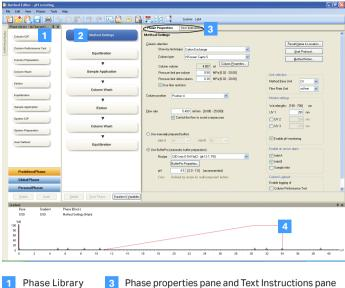
UNICORN software

UNICORN software gives you real-time control of your chromatography system. UNICORN consists of four modules: Administration, Method Editor, System Control, and Evaluation. This section describes some of the valuable tools included in UNICORN for increasing operational security, efficiency, and productivity.

Method Editor

The **Method Editor** module allows you to create or adjust methods to suit your application needs. It contains all the instructions used for controlling the run. The **Method Editor** includes built-in application support for chromatography runs. The interface provides easy viewing and editing of the run parameters. Figure 5 shows a screenshot of the **Method Editor** with customizable panes that provide a comprehensive overview of the run.

The **Method Editor** provides a choice of predefined methods for different chromatography techniques and maintenance procedures. Methods are built using phases. Each phase reflects a step in the run, such as sample application or wash. UNICORN includes a library of predefined phases for creating or editing your own methods. A method is created or edited by dragging-and-dropping phases from the **Phase Library** to the **Method Outline**.



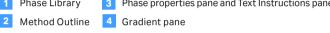


Fig 5. Method Editor has customizable panes that give a comprehensive overview of the method.

UNICORN includes a library of predefined Cytiva columns. By selecting the column in the *Phase Properties* pane, column parameters (e.g., flow rate and pressure limits) are automatically programmed into the method. For added flexibility, advanced users can edit programming instructions directly in the *Text Instructions* pane.

System Control

The **System Control** module is used to start, view, and control a method run. The module consists of panes that provide an overview of the status of the run. The **Run Data** pane presents current data in numerical values, while the **Chromatogram** pane illustrates data as curves during the entire method run. The **Process Picture** pane displays the current flow path during the run and can be used to control the run (Fig 6). Color indication incorporated in the process picture shows the current open flow path with flow, or flow path with no flow. Real-time data from monitors are also displayed in the process picture pane.

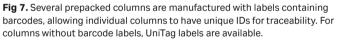
Column Logbook

To increase operational safety, UNICORN software features the **Column Logbook**. This practical tool keeps track of important column and run data to provide traceability and operational security. Most prepacked columns from Cytiva are barcode labeled, and individual columns are identified using a 2-D barcode scanner. The information can also be entered manually into UNICORN (Fig 7). UniTag sticker labels, with preprinted barcodes, are available for other columns (e.g., empty columns).

By tracking individual columns, information is recorded for each run regarding run data, such as total number of runs and maximum delta pressure. Notification limits can be set, for instance, to define the number of times the column may be run between cleanings, and the user is notified when it is time for column maintenance. The Column History function provides a list of all runs that have been performed with a particular column.

In addition to **Column Logbook**, UNICORN offers security by utilizing electronic signatures, password protection, and audit trails. UNICORN is suitable for use in a regulated environment in a manner complying with FDA 21 CFR Part 11. For more detailed information, see UNICORN software Data file (29135786).





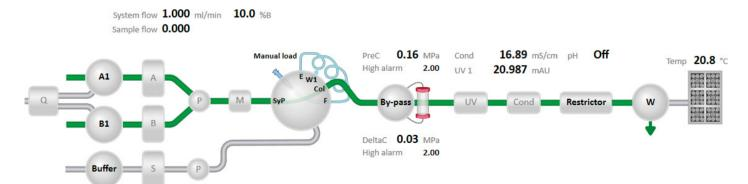


Fig 6. The UNICORN process picture shows currently active and inactive flow paths, and provides a fast and easy way to control the system.

BufferPro

Automatic buffer preparation with **BufferPro** increases productivity by minimizing the need for manual preparation of buffers. **BufferPro** can be used for automatic pH scouting to find optimal buffer compositions. For screening, a broad pH range is scanned by testing large pH steps. For further optimization and to test robustness, smaller pH steps are tested (Fig 8). **BufferPro** can be used at flow rates up to 25 mL/min on ÄKTA avant 25 and up to 40 mL/min on ÄKTA avant 150.

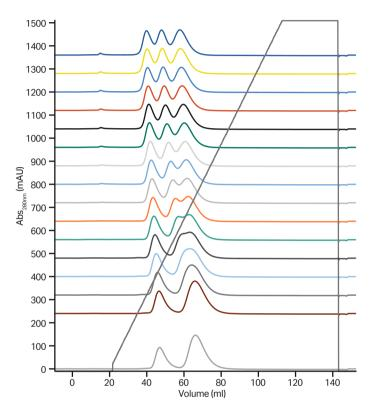


Fig 8. HiScreen[™] Capto[™] S column was run using the CIEX buffer from pH 4.0 to 5.5. The chromatogram shows sixteen runs using small (0.1) pH steps. The full pH range of the CIEX buffer is 2 to 7.

BufferPro eliminates time-consuming buffer preparation and manual titration for experiments requiring pH changes. Using **BufferPro**, stable stock solutions can be prepared, stored, and used repeatedly. This saves time and reduces chemical waste compared to manual preparation. **BufferPro** delivers buffer compositions for large number of applications and features true buffer preparation using conjugated acid/base solutions for titration. This mimics the way manual buffer preparation is performed and increases buffering capacity and scalability.

Buffer is prepared in-line from four stock solutions (e.g., water, salt, buffer, and acid/base) and pH is monitored throughout the run, with changes in temperature compensated for automatically. **BufferPro** also compensates for the salt concentration in a gradient to achieve a more stable pH.

Buffer substances can be selected from the Buffer Library to change the pH range and create the required pH elution conditions. After mixing, **BufferPro** verifies the buffer properties by showing the actual mixing ratios. The accuracy of pH is crucial in many separations and **BufferPro** gives accurate and highly reproducible data.

Design of Experiments

Included as standard for ÄKTA avant systems, UNICORN software has an integrated **Design of Experiments (DoE)** functionality. The **DoE** function is a powerful tool for an efficient approach to method optimization. In the traditional approach, optimal conditions can be determined by varying one parameter at a time while the rest of the parameters are kept fixed. Important information, such as interaction data between different parameters, might be missed, **DoE** is an organized. statistical approach that varies multiple factors simultaneously to significantly reduce the number of required experiments (Fig 9). The effect of all parameters and their interactions are detected and described in a validated statistical model. As the DoE tool is integrated seamlessly in UNICORN, scouting methods are automatically generated from **DoE** schemes, allowing fast and efficient method optimization. It also eliminates the need for data transfer between UNICORN and an external **DoE** software.

Experimental workflows in DoE include:

- Screening: to determine which factors are important in your process
- Optimization: to find the optimal factor settings for your process
- Robustness testing: adjusting different factors to investigate how robust your process is

By using the **DoE** tool, the entire experimental space can be explored efficiently by taking into account the important factors for your process, such as flow velocity and elution pH, and the appropriate range for each factor.

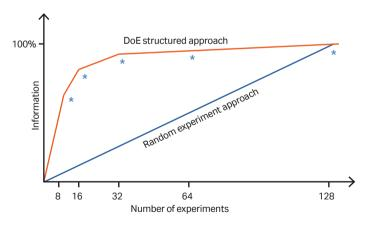


Fig 9. The UNICORN **DoE** tool is an efficient approach to optimization, capturing more information in fewer experiments.

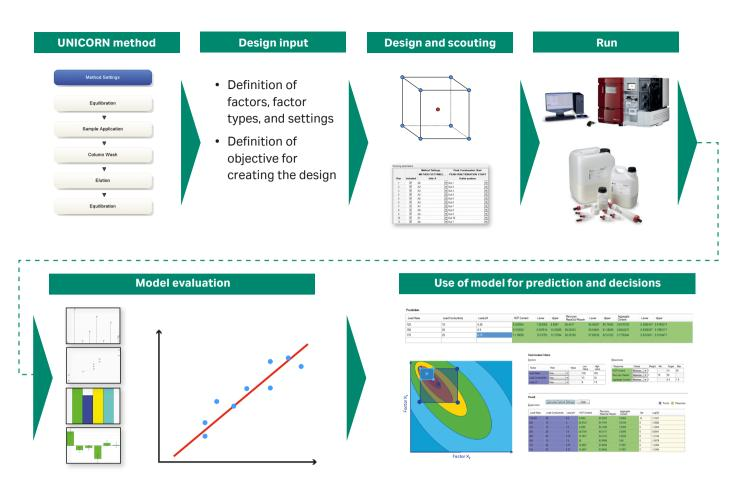


Fig 10. The basic *DoE* workflow is shown. In the *DoE* tool, multiple factors are varied simultaneously and the resulting data is used to generate a statistical model. The model is validated and used to produce maps that support decision making.

The resulting data or "responses" (e.g., yield and purity) are used to create a statistical model (Fig 10). This model is automatically generated in UNICORN and used to predict the response to changing a factor, and to produce maps (response contour plots) that support decision making. By using a DoE approach variability and noise, as well as interaction effects between different factors, can be estimated. This approach means that more precise information is obtained and better maps are generated, which can lead to better decision making.

Evaluation

With UNICORN 7, the Evaluation module provides a simplified user interface optimized for most commonly used workflows like quick evaluation, comparison of results, and work with peaks and fractions.

Applications

Rapid process development of a mAb purification

ÄKTA avant 25 system was used to develop a two-step chromatography process for purification of a monoclonal antibody (mAb). MabSelect SuRe™, a protein A-based resin was used for the initial capture step while a multimodal anion exchanger, Capto adhere resin, was used for reduction of impurities in a second polishing step. Table 2 summarizes the method development steps for the purification.

After determining the elution pH and dynamic capacity, mAb was purified on a HiScreen MabSelect SuRe column and resulted in

99% recovery (capture step, data not shown). For the polishing step, a DoE approach was used to optimize loading conditions by varying the following factors: sample pH, conductivity, and load. These factors were correlated to impurity levels in the mAb samples (i.e., host cell protein, antibody dimers, and aggregates) to determine the optimal loading conditions. After optimization, a robustness study, using a DoE approach, was performed to confirm that the process conditions were robust. For full experimental details, see application note "Rapid process development for purification of a mAb using ÄKTA avant 25" (28957347).

Table 2. Summary of the method development steps in a two-step mAb purification using $\ddot{A}KTA$ avant 25 system

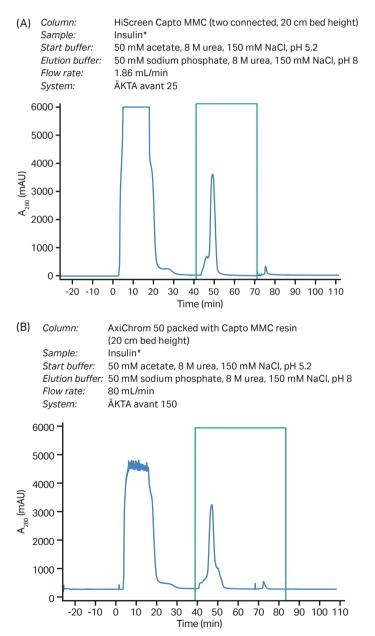
Step	Objective	Column
1	Determine elution pH on MabSelect SuRe	HiScreen MabSelect SuRe
2	Determine dynamic binding capacity with MabSelect SuRe	HiTrap™ MabSelect SuRe
3	Purification of mAb on MabSelect SuRe	HiScreen MabSelect SuRe
4	Prepare (scale-up) material for Capto adhere	XK 50/20 packed with MabSelect SuRe resin
5	Determine loading conditions on Capto adhere	HiScreen Capto adhere
6	Screen loading conditions on Capto adhere using DoE approach	HiTrap Capto adhere
7	Robustness study on Capto adhere using DoE approach	HiTrap Capto adhere

The feed material used for this study was challenging due to mAb aggregation and sample precipitation. Despite these challenges, high yield and purity of the target mAb was achieved. Using the integrated DoE functionality in UNICORN software together with prepacked HiScreen columns, optimization of the overall process was achieved in approximately one week.

Seamless scalability

In UNICORN software, methods are quickly rescaled using a time-saving functionality that automatically converts methods between the two ÄKTA avant systems. Figure 11 shows a scale-up study that utilized this feature.

Insulin was first purified using ÄKTA avant 25 with prepacked HiScreen columns. The purification was conveniently scaled up to an AxiChrom[™] 50 column using ÄKTA avant 150 system.



*Sample was kindly provided by Biomm SA (Brazil).

Fig 11. Predictable scale-up from a smaller column to a production-scale column using (A) ÄKTA avant 25; (B) ÄKTA avant 150.

Optional components

ÄKTA avant is a modular system that can be expanded to enhance the system capabilities and increase productivity. Due to the accessibility and design of the modules, they can be easily exchanged allowing quick and efficient servicing.

ÄKTA avant can be expanded with extra valves to obtain up to 28 inlets and 14 sample inlets to expand on buffer and sample inlet capacity, and up to 32 outlets for increasing number of fractions through the outlet valve. The Versatile valve is a general four-position valve that can be used, for example, for multistep purification schemes and incorporating external equipment into the flow path. Up to four versatile valves can be connected to the system. The Loop valve allows the use of up to five loops and can be used for collection of intermediate fractions when performing multistep purification or for automated purification of up to five different samples.

Second conductivity and UV monitors are also offered to increase detection points and to support multistep purification. The I/O-box provides a means of connecting external interfacing equipment such as detectors. The I/O-box receives analog or digital signals from, or transfers analog or digital signals to external equipment that needs to be incorporated in the system. For types of optional components available, see *Ordering information*.

BioProcess chromatography resins

The BioProcess[™] resins family comprises chromatography resins widely used by biopharmaceutical manufacturers. Support for these products includes validated manufacturing methods, secure long-term resin supply, easy handling, and regulatory support files (RSF) to assist process validation and submissions to regulatory authorities.

In addition, the Fast Trak Training & Education team provides high-level hands-on training for all key aspects of bioprocess development and manufacturing.

ÄKTA avant has the flow rate and pressure specifications that support BioProcess resins such as MabSelect[™] and Capto. These high-flow resins provide increased dynamic binding capacity at high flow rates. Using ÄKTA avant together with BioProcess resins can reduce process time, increase productivity, and allow easy scale-up.

Columns

Cytiva offers an extensive range of prepacked columns that can be used with ÄKTA avant including HiTrap, HiPrep[™], HiLoad[™], and HiScreen columns. In addition to prepacked columns, empty HiScale[™] columns are available for process development as well as AxiChrom columns for chromatography on a larger scale.

HiScreen prepacked columns

HiScreen columns are prepacked with a wide range of robust BioProcess resins to allow repeated use with highly reproducible results. Designed for method optimization, HiScreen columns have a 10 cm bed height and can easily be connected in series to achieve a 20 cm bed height. To provide traceability, HiScreen columns have barcodes preprinted on their labels. For convenience, these columns can be connected to the ÄKTA avant system by easily snapping them into the Flexible column holder.

HiScale columns

HiScale is a family of pressure-stable columns designed for process development and preparative chromatography. The columns are optimized for BioProcess resins and have several features that enable precise column packing, easy handling, and high reproducibility. HiScale columns are available in sizes of 16, 26, and 50 mm inner diameter (i.d.) and lengths of 20 and 40 cm.

AxiChrom columns

AxiChrom is a sanitizable column platform that simplifies column handling at all scales from process development to full-scale production. ÄKTA avant 150 supports Intelligent Packing of the smallest AxiChrom columns, 50 and 70 mm i.d. (Fig 12). Verified, preprogrammed packing methods are available to ensure optimally-packed beds and decrease operator dependence. AxiChrom columns have a purposeful design making them simple to operate. UNICORN software guides the user through method creation, setup, and maintenance. Scale-up using AxiChrom columns is straightforward and predictable.



Fig 12. AxiChrom columns provide intelligent packing, intuitive handling, and
predictable scale-up.

Accessories

ÄKTA avant accessories include holders and clamps for attaching columns, flasks, and tubing to the system (Fig 13). For HiTrap columns, the Column holder rod is available for holding up to five columns simultaneously. Smaller columns such as HiScreen are easily snapped into the Flexible column holder. For a list of accessories, see Ordering information.



Fig 13. ÄKTA avant accessories include holders and clamps for attaching columns, flasks, and tubing to the system. o.d. = outer diameter

System specifications

Control system	UNICORN software, version 6.3.2 or later
Dimensions (W × H × D)	860 × 660 × 710 mm
Weight (excluding computer)	116 kg
Power supply	100–240 V, ~50–60 Hz
Power consumption	800 VA
Enclosure protective class	IP 21, wet side IP 22
System pump	
Pumptype	Piston pump, metering type
Flow rate setting	ÄKTA avant 25: 0.001 to 25 mL/min (normal range)
	ÄKTA avant 25: 0.001 to 50 mL/min (column packing flow)
	ÄKTA avant 150: 0.01 to 150 mL/min (normal range)
	ÄKTA avant 150: 0.01 to 300 mL/min (column packing flow)
Pressure range	ÄKTA avant 25: 0 to 20 MPa (200 bar, 2900 psi)
	ÄKTA avant 150: 0 to 5 MPa (50 bar, 725 psi)
Viscosity range	ÄKTA avant 25: 0.35 to 10 cP
	ÄKTA avant 150: 0.35 to 5 cP

Sample pump

Pump type	Piston pump, metering type
Flow rate setting	ÄKTA avant 25: 0.01 to 50 mL/min
	ÄKTA avant 150: 0.01 to 150 mL/min
Pressure range	ÄKTA avant 25: 0 to 10 MPa (100 bar, 1450 psi)
	ÄKTA avant 150: 0 to 5 MPa (50 bar, 725 psi)
Viscosity range	0.7 to 10 cP

Mixer, valves, and fraction collector

Mixer and gradient formation

Mixing principle	Chamber with a magnetic stirrer
Mixer volume	ÄKTA avant 25: 0.6, 1.4, or 5 mL
	ÄKTA avant 150: 1.4, 5, or 15 mL
Gradient flow rate range	Binary:
	ÄKTA avant 25: 0.25 to 25 mL/min
	ÄKTA avant 150: 1.0 to 150 mL/min
	Quaternary:
	ÄKTA avant 25: 0.5 to 25 mL/min
	ÄKTA avant 150: 2 to 40 mL/min
Gradient composition accuracy	Binary: ± 0.6%
	Quaternary: ± 1%
Valves	
Туре	Rotary valves (except quaternary valve
Quaternary valve ¹ type	4-port solenoid actuated membrane valve
Optional valves ²	Up to three optional valves can be installed in the system chassis (Second Inlet valve, Loop valve, Versatile valve, Second Column valve, Extra Outlet valve, Extra Inlet valve)
Number of inlets	
Inlet A	7, expandable to 14
Inlet B	7, expandable to 14
Sample inlet	7, expandable to 14
	4

Outlet valve fractionation

Number of outlet

10, expandable to 32

Integrated fraction collector³

Number of fractions	Up to 576 (6 × 96-well deep-well plates)
Vessel types	3, 5, 8, 15, or 50 mL tubes, 24-, 48-, or 96-well deep-well plates, 250 mL bottles
Fraction volumes	ÄKTA avant 25: 0.1 to 250 mL
	ÄKTA avant 150: 1 to 250 mL
Spillage-free modes	ÄKTA avant 25: DropSync or accumulator
	ÄKTA avant 150: accumulator
Cooling specification	6°C to 20°C, temperature control
Organic solvents	No
Delay volume (UV-dispenser head)	ÄKTA avant 25: 518 μl
	ÄKTA avant 150: 1807 μl

Sensors and monitors

Pressure and air sensors

Placement of pressure sensors	System pump, sample pump, pre-column, and post-column
Placement of air sensors	Inlet A, inlet B, and sample inlet
Optional placement	Before sample inlet valve, after injection valve
Sensing principle	Ultrasonic
UV monitor U9-M	
Wavelength range	190 to 700 nm in steps of 1 nm, up to three wavelengths simultaneously
Absorbance range	-6 to 6 AU
Resolution	0.001 mAU
Linearity	Within ± 2% at 0 to 2 AU
Drift	≤ 0.2 mAU; AU/h at 280 nm, 2 mm cell
Noise	< 0.08 mAU
Operating pressure	0 to 2 MPa (20 bar, 290 psi)
Flow cells	0.5 mm optical path length, 1 µl cell volume
	2 mm optical path length, 2 µl cell volume
	10 mm optical path length, 8 µl cell volume
Lamp operating time	> 5000 h

¹ The quaternary valve is not recommended for use with organic solvents.
 ² Using Extension boxes, 29110806, up to three additional modules can be installed outside the systems chassis enabling in total 6 optional modules.
 ³ For safety reasons, organic solvents may not be used in the fraction collector during fractionation.

Conductivity monitor

Conductivity reading range	0.01 to 999.99 mS/cm
Accuracy	± 0.01 mS/cm or ± 2%, whichever is greater, (within 0.3 and 300 mS/cm)
Operating pressure	0 to 5 MPa (50 bar, 725 psi)
Flow cell volume	22 µl
Temperature monitor range	0°C to 99°C
Temperature monitor accuracy	/ ± 1.5°C within 4°C to 45°C

Temperature monitor

Reading range	0°C to 99°C
Accuracy	± 1.5°C within 4°C and 45°C
pH monitor	
pH reading range	0 to 14
Accuracy	± 0.1 pH unit (within pH 2 and 12)
Operating pressure	0 to 0.5 MPa (5 bar, 72 psi)

Optional components

Second UV monitor U9-L		
Wavelength range	280 nm	
Flow cells	Optical path length 2 mm	
	Cell volume 2 µl	
	Optical path length 5 mm	
	Cell volume 6 µl	
Resolution	0.001 mAU	
Linearity	± 5% within 0–2 AU	
Drift	≤ 0.2 mAU; AU/h, 2 mm cell	
Noise	< 0.1 mAU	
Lamp operating time	> 10 000 h	

Second Conductivity monitor

See specification for Conductivity monitor under System specification

Second Fraction collector F9-R

Number of fractions	Up to 175 per fraction collector
Vessels	175 (3 mL tubes)
	85 (8 or 15 mL tubes)
	40 (50 mL tubes)
Fraction volumes	0.1 to 50 mL
Spillage-free mode	DropSync
Flammable liquids	Yes
Dimensions (W × H × D)	320 × 250 × 400 mm
Weight	5 kg
Delay volume	Calculated based on tubing length and component volumes between the UV and fraction collector, see User Manual

I/O-box E9

NO BOXES	
Number of I/O boxes	2
Number of ports per box	2 analog in, 2 analog out
	4 digital in, 4 digital out
Analog range	In ± 2 V
	Out ± 1 V

Ordering information

System and software ^{1,2}	Product code
ÄKTA avant 25	28930842
ÄKTA avant 150	28976337
ÄKTA avant 25/150 user manual ³	29035184
UNICORN 7.0 workstation license for ÄKTA avant	29128120
UNICORN 7.0 remote license without DVD	29115426
UNICORN 7.0 dry license without DVD	29115427
UNICORN 7.0 DoE concurrent license ⁴	29115440
UNICORN 7.0 Standalone Evaluation	29115454
UNICORN 7.0 Evaluation Classic ⁴	29115456
UNICORN 7.0 Column Logbook lic ⁴	29115441
UNICORN 7.0 manual package⁵	29127795

A range of computers, monitors, keyboards, printers, and cables are available, for details please contact your local Cytiva representative.

Optional components

Optional valves for ÄKTA avant 25	Product code
Column valve V9-C2	28957236
Inlet valve V9-A2	28957221
Inlet valve V9-B2	28957223
Inlet valve V9-X1	28957227
Inlet valve V9-X2	28957234
Inlet valve V9-S2 (sample inlet)	28957225
Outlet valve V9-O2	28957238
Outlet valve V9-O3	28957240
Loop valve kit (V9-L)	29011358
Versatile valve (V9-V)	29011353

¹ Computer ordered separately.

² For UNICORN upgrade packages please contact your local Cytiva representative. ³ Electronic version of the ÄKTA avant user manual is supplied with the system on DVD.

⁴ License is included in product code 29128120.

⁵ Digital version of manuals are included on DVD with 29128120.

Optional valves for ÄKTA avant 150

Column valve V9H-C2	28979330
Inlet valve V9H-A2	28979303
Inlet valve V9H-B2	28979315
Inlet valve V9H-X1	28979326
Inlet valve V9H-X2	28979328
Inlet valve V9H-S2 (sample inlet)	28979320
Outlet valve V9H-O2	28979332
Outlet valve V9H-O3	28979337
Loop valve kit V9H-L	29090689
Versatile valve V9H-V	29090691

Optional sensors

Second UV monitor U9-L ⁶	29011360
UV flow cell 2 mm for U9-L	29011325
UV flow cell 5 mm for U9-L	18112824
UV flow cell U9-0.5, 0.5 mm for U9-M	28979386
UV flow cell U9-2, 2 mm for U9-M	28979380
UV flow cell U9-10, 10 mm for U9-M	28956378
Second conductivity monitor C9n	29011363
Air sensor L9-1.2 mm ⁷	28956502
Air sensor L9-1.5 mm ⁷	28956500
Adapter for air sensor	28956342

Optional components

Optional components	
Fraction collector	Product code
Fraction collector F9-R	29011362
I/O-box E9	
I/O-box E9	29011361
Real-time unit	
Real-time unit	29285868
Accessories	Product code
Cassettes	
Cassette tray, holds up to six cassettes	28954209
Cassette, holds six 50 mL tubes (2-pack)	28956402
Cassette, holds fifteen 15 mL tubes (2-pack)	28956404
Cassette, holds twenty-four 8 mL tubes (2-pack)	28956425
Cassette, holds forty 3 mL tubes (2-pack)	28956427
Cassette, holds forty 5 mL tubes (2-pack)	29133422
Cassette, holds one 96-, 48-, or 24-well deep-well plate (2-pack)	28954212
Rack, holds fifty-five 50 mL tubes	28980319
Rack, holds eighteen 250 mL bottles	28981873

cytiva.com/aktaavant

Cytiva and the Drop logo are trademarks of Global Life Sciences IP Holdco LLC or an affiliate. ÃKTA, AxiChrom, BioProcess, Capto, HiLoad, HiPrep, HiScale, HiScreen, HiTrap, MabSelect, MabSelect SuRe, Superloop, and UNICORN are trademarks of Global Life Sciences Solutions USA LLC or an affiliate doing business as Cytiva.

Any use of the UNICORN software is subject to Cytiva Standard Software End-User License Agreement for Life Sciences Software Products. © 2020 Cytiva

All goods and services are sold subject to the terms and conditions of sale of the supplying company operating within the Cytiva business. A copy of those terms and conditions is available on request. Contact your local Cytiva representative for the most current information.

For local office contact information, visit cytiva.com/contact

CY11852-04Nov20-DF

Tubing kits for ÄKTA avant 25

Replacement tubing kit	28956606
Sample tubing kit for 7 inlets, i.d. 0.75 mm	28957217
Inlet tubing kit for 5 inlets	28957215
Outlet tubing kit for 10 outlets, i.d. 1.0 mm	28957219
Rinse system tubing (for ÄKTA avant 25 and 150)	28956504

Tubing kits for ÄKTA avant 150

Replacement tubing kit	28979446
Tubing kit for 10 inlets (FEP i.d. 2.9 mm, o.d. 3/16")	28980987
Tubing kit for 10 outlets (FEP i.d. 1.6 mm, o.d. 1/8")	28980984

Barcode labels and scanner

UniTag (1 sheet with 108 labels)	28956491
Barcode scanner 2-D with USB	28956452

Holders⁸

28956282
28956270
28956319
28956274
29014283
28956286
28956327
28956295
29011349
29011352
29011350
29110806

⁶ Flow cells are ordered on separate code no.

 7 The 1.5 mm air sensor is placed before the inlet valves for the A, B, Q, and sample inlets; the position for the 1.2 mm air sensor is after the injection valve or before the sample inlet

